

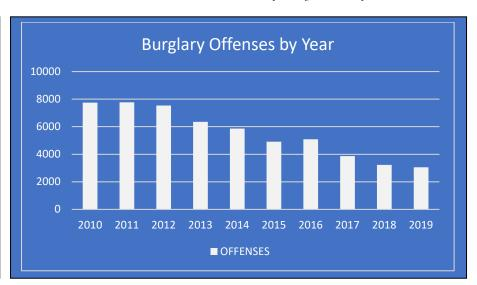
Crime in Delaware Quick Facts Burglary - 2019

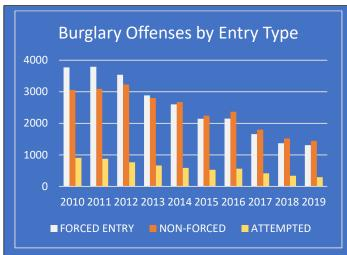
The Federal Bureau of Investigation defines Burglary as:

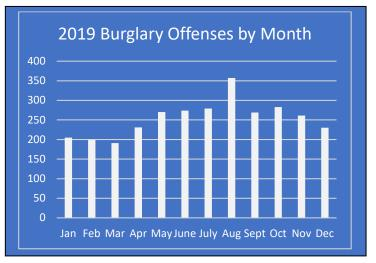
"The unlawful entry into a building or other structure with the intent to commit a felony or a theft."

FACTS:

- New Castle County had 3.1
 Burglaries per 1,000 people, Kent
 had 2.6, and Sussex had 3.7
- 76.9% of 2019 Burglaries occurred at the victims' home or residence.
- In 2019, Burglary offenses were associated with over \$7 Million in property losses in total.







More Information:

<u>Delaware Statistical Analysis Center,</u> <u>Crime in Delaware reports 2010-2019</u>

Federal Bureau of Investigations, National Incident Based Reporting System

Other reports can be found here: www.sac.delaware.gov/sac-publications/

2019 Top Property Loss Totals Involving Burglary			
		Computer	
Jewelry/Gems	\$2,443,447	Hard/Software	\$234,684
Money	\$816,489	Trucks	\$196,000
Automobiles	\$672,999	Non-Precious Metals	\$170,588
Tools	\$537,776	Household Goods	\$155,994
Other Motor Vehicles	\$510,150	Clothes/Furs	\$141,282
Electronic Comm.'s	\$241,131	Lawn/Garden Equip.	\$131,654